

Before We Begin

Webinar Recording & Slides

A recording of this webinar and the presentation slides will be sent to you after the webinar.

Questions

Enter your questions in the Questions box and we will address them at the end of the webinar.

Handouts

Download the "Daily ATM Inspection Checklist" in the Handouts section.





- . Current Trends
- Different Types of Attacks
- Best Practices
- Safeguard Transactions
- . Q&A



Www.FTSIUS.Cor

Meet Our Speakers

Chad Wilson | Dir. of Field Operations, FTSI

Travis Hoban | CTO, FTSI



About Chad

Chad has 25 years of firsthand field experience with ATMs. He currently directs FTSI's field operations team and is knowledgeable about the different types of ATM Fraud attacks affecting financial institutions today.



About Travis

Travis has over 10 years of experience in the financial industry and was previously with Bank of the West and NCR. Some of his areas of expertise include blockchain technology, enhanced self-service, and ATMaaS.



New Ultra-Thin Deep Insert Card Skimmer



- New type of Ultra-Thin Deep Insert Skimmer in motorized card readers
- Cannot be detected or prevented current skimming prevention solutions
- The most common indicator is a card jam
- PIN cameras are typically hidden behind fake panels added to the ATM fascia



Different Types of Skimming Threats

"ATM skimming" is defined as the act of grabbing debit or credit card information from unsuspecting ATM users.



Overlay Skimming Deep Insert Skimming



PIN Cameras

Overlay Skimming

- In the area of the card reader read heads and/or bezel
 - Bezel overlays
 - Inserts
- Steals data as cards are passed through









Overlay Skimmer & PIN Camera










TSI Confidential - This document is confidential and intended only for the entity to which it is addressed and may contain proprietary and/or privileged materia


Deep Insert Skimming

- Intent is to defeat Anti
 Skimming hardware by
 sitting further into the card
 reader away from the card
 reader bezel and fascia.
- Jamming technology not effective
- Detection is not triggered












Deep Insert Skimmers – Dip Card Reader










Deep Insert Skimmers – Motorized Card Reader












PIN Cameras

- Intent is to capture the user entering their pin number on the keypad to make fake cards with the skimmed card information
- Can be camouflaged to look like any part of the ATM fascia











Pin Camera Placements













Card Orientation Window



Overhead Lighting









Molding next to Keypad

Inside Lighting Fixture

Pin Camera – Card Orientation Window











Overlay Skimmer and Camera in Faux Molding









PIN Camera Locations – ATM Task Lights







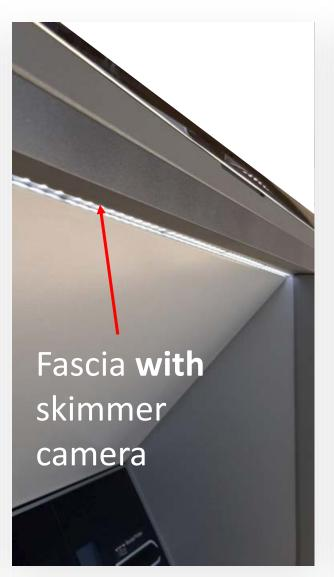




Overlay Skimmer and Camera in Faux Molding









Camera in Faux Molding Next to Pin Pad









Camera in Faux Molding









Camera in LED Light Striping















Recommendations & Guidance for all ATMs

- Daily ATM checks
- Closely monitor ATM surveillance video
- Make branch staff aware of the signs
- Compare an original image of your ATM to the current standing of your ATM
- Contact authorities immediately if suspicious activity occurs



Criminals are constantly evolving skimming devices to bypass any security in place, so it is important to have daily routine ATM checks and look for any signs of tampering.



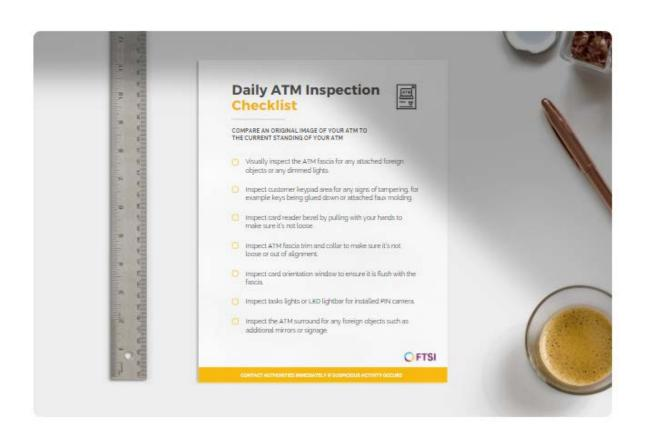
Daily ATM Inspection Checklist

- ✓ Visually inspect the ATM fascia for any attached foreign objects or any dimmed lights.
- ✓ Inspect customer keypad area for any signs of tampering, for example keys being glued down or attached faux molding.
- ✓ Inspect card reader bezel by pulling with your hands to make sure it's not loose.
- ✓ Inspect ATM fascia trim and collar to make sure it's not loose or out of alignment.
- ✓ Inspect card orientation window to ensure it is flush with the fascia.
- ✓ Inspect tasks lights or LED lightbar for installed PIN camera.
- ✓ Inspect the ATM surround for any foreign objects such as additional mirrors or signage.



Daily ATM Inspection Checklist

- Download the checklist in the Handouts section.
- We will also email a copy of this checklist to you.





A clever person solves a problem. A wise person avoids it.

-Einstein

Safeguard Your Transactions

- ✓ Upgrade your ATM/ITM hardware and software to support contactless card transactions.
 - Contact your FTSI Solution Manager or <u>solutions@ftsius.com</u> to discuss next steps.
- ✓ Review your current EMV fall back transaction business rules with your card services team.











CONTACT US AT | 877.752.5060 | SOLUTIONS@FTSIUS.COM